# Chimney World Kitchen HOOD

CLEVER

-001-

DD

(D) 'D)

Equipments

#### METHOD STATEMENT FOR FABRICATION & INSTALLATION

#### I) PREPARATION

a. Ensure the working scope make the sop drawing and the method statement are approved by the consultant

- b. Check the site and take measurement
- c. Temporary storage for delivered equipment
- d. Electricity & water facilities
- e. Safety request

f. Prepare the fabrication drawing, ensure the method statement is exact for the work after measurement

#### 2) FABRICATION

- a. Workmen get drawing and method statement to prepare the material.
- b. Our Equipment List
- c. CNC Plasma Cutting Machine
- d. Electric Diamond Cutting Machine
- e. Bending Machine
- f. Milling and Drilling Machine
- g. Argon Welding Machine
- h. Protection of the product

#### 3) DELIVERY

- a. Choose the suitable pickup
- b. Tighten the material
- c. Choose suitable speed and smooth way
- d. Unload & Store the delivered equipment on the safe place

#### 4) INSTALLATION

- a. Inspect the site for MEP locations whether installed at correct position.
- b. Deliver the materials to its position according to the approved shop drawings.
- c. Check the reference numbers of the equipment to the approved shop drawings.
- d. Secure the necessary place according to the approved details in the shop drawing.
- e. Installed the required material in accordance with requirements.
- f. The protective packing shall be removed and delivered to the location where main contractor requested.

#### 5) QUALITY ASSURANCE

a. To check and test the products are installed accordingly and correctly.

b. Cleaning of the products

c. Train the operator to all the equipment efficiently.

#### CURRENT EXECUTED PROJECTS

#### PROJECT NAME: LOCATION: AL RAYYAN SCOPE OF WORK:

. .

Shop drawings and Material Submittals.

Engineering, Fabrication & Supply of the Custom fabricated items, such as SS Floor & Wall cabinets, Shelving Units, Tables, Sink Units, pot wash units, SDUs, Exhaust Ventilated hoods and Floor Trenches etc. Supply of Kitchen Equipment, Bakery & Pastry Machines, Food Processing Equipment, Cold-rooms & Refrigeration Units, Dishwashing Machines etc. Installation, Testing & Commissioning of the Kitchen Equipment

#### PROJECT NAME: LOCATION: MADINAT KHALIFA SCOPE OF WORK:

#### DURHAM SCHOOL

Shop drawings and Material Submittals.

Engineering, Fabrication & Supply of the Custom fabricated items, such as SS Floor & Wall cabinets, Shelving Units, Tables, Sink Units, pot wash units, SDUs, Exhaust Ventilated hoods and Floor Trenches etc. Supply of Kitchen Equipment, Bakery & Pastry Machines, Food Processing Equipment, Cold-rooms & Refrigeration Units, Dishwashing Machines etc. Installation, Testing & Commissioning of the Kitchen Equipment

#### PROJECT NAME: LOCATION: THE PEARL SCOPE OF WORK:

#### JIZZ BIZZ RESTAURANT

Engineering, Fabrication & Supply of the Custom fabricated items, such as SS Floor & Wall cabinets, Shelving Units, Tables, Sink Units, pot wash units, SDUs, Exhaust Ventilated hoods and Floor Trenches etc. Supply of Kitchen Equipment, Bakery & Pastry Machines, Food Processing Equipment, Cold-rooms & Refrigeration Units, Dishwashing Machines etc. Installation, Testing & Commissioning of the Kitchen Equipment

#### PROJECT NAME: LOCATION: LULUA SCOPE OF WORK:

SQOON LOUNGE

#### Shop drawings and Material Submittals.

Engineering, Fabrication & Supply of the Custom fabricated items, such as SS Floor & Wall cabinets, Shelving Units, Tables, Sink Units, pot wash units, SDUs, Exhaust Ventilated hoods and Floor Trenches etc. Supply of Kitchen Equipment, Bakery & Pastry Machines, Food Processing Equipment, Cold-rooms & Refrigeration Units, Dishwashing Machines etc. Installation, Testing & Commissioning of the Kitchen Equipment



#### Convection Over

- 7 "color LCD touch screen control panel
- High capacity program memory
- Picture recipe feature
- Multi-language option
- Multi-step cooking
- Ability to work with Ng and Electricity
- Dual direction fan with uniform heat distribution
- Adjustable cooking temperature between 0-300 °
- Adjustable cooking time and digital display
- · Manual or automatic humidification feature
- Sensor door system
- Tempered glass with silicon
- · Openable inner glass for easy cleanin
- Stainless steel body
- 1100x1075x1675
- 40 GN 1/1 20 GN 2/1
- 44 KW 380 V / 280 K

Modular Oven Bakery Products and Sweet Pastry Electric • 4.3 "color LCD display control panel Illuminated and touch button • 99 separate program features • Picture recipe feature • Adjustable upper and lower temperature • Adjustable upper and lower temperature • Adjustable cooking temperature between 0-300 ° C • Single, two or three layers can be made upon request • 2.4 "LCD display control panel • Illuminated and touch button • Automatic operation with real time clock • Adjustable heat and humidification • 1675x1270x360 / mm • 1230x390x200 / mm interior dim

VENARRO

WEIP-

• 10,8 KW - 380 V / 180 Kg

#### ROBLIN

Patisserie Oven Electric General Features - 7' with colour LCD touch screen and control panel - High Capacity , Memory programe - Production information with Pictures - Multi-Ianguage section/choose - Multi-Step cooking feature - Ability work with Ng-Electric - Two-way rotating fan and Equal heat distribution - Adjustable cooking temperature between 0-300 °C - Adjustable cooking time and digital indicator - Manual or Automatic Humidity Feature - Boor System with sensor - Silicon gasket with tempered glass - Open Internal glass for easy cleaning - Stainless steel body - 51040X 1325X17407 mm - 14-40x60 Capacity - 30 KW - 380 V / 285 Kg

**W**WENN



#### VEZZOLA Pizza Oven Electric General Features • Adjustable for each floor (85°-

- 400 °C) termostat system
  Cooking surface stone base
  Large mirror cover system with heavy mechanism
- Isolation System, minimum heat loss
- Lighting lamp for every floor
   Manual heat indicator for floor
- Ø 250 mm x 4 Capacity
   845x730x360 / mm Oven
   510x510x150 / mm Stand
   3,6 KW 380 V / 56 Kg



- FRIGGA Pizza Oven Electric General Features • Adjustable for each floor (85 °C) termostat system
- Cooking surface stone base
   Large mirror cover system with
   heavy mechanism
   Isolation System , minimum heal
- Lighting lamp for every floor
   Manual heat indicator for floor
   Ø 250 mm x 4+4 Capacity
   845x730x650 / mm Oven
   510x510x150 2 mm / Stand
   7,2 KW 380 V / 95 Kg



#### DREAY Pizza Oven Gas General Features • Adaptable to LPG or Ng. • Magnet safety valves • Manual interior temperature indicator. • Modular deck system, pizza over can be available with 2 or more decks. • Electronic burner ignition. • Constant flame control. • Baking bedplate made by refract material • Ø 300 mm x 4 Capacity • 990x880x450 / mm Oven

- 620x620x150 / mm Star
- 14 KW 380 V / 125 Kg





CAVENO Patisserie Oven Electric General Features • 3 Piece , 2,4" with colour LCD screen control pannel • Touch Screen with Led

- Multi-Step cooking feature
- High Capacity, Memory programme
- Production information with Pictures
- Engine Speed Control
- Two-way rotating fan and Equal heat distribution
- Adjustable cooking temperature between 0-300 °C
- Manual or Automatic Humidity Feature
- Automatic fan stop when door opens with magnetic switch
- Silicon gasket with tempered glass
- Open internal glass for easy cleaning
- Stainless steel body
- Capacity 4-40x60
- 800x750x530 / mm Oven
- 6,5 KW 220 / 380 V 67 Kg
- Fermentation Cabinet
- 800x750x880
- Capacity 8-40x60
- 2,5 KW 220 V / 45 Kg



#### BALDER

- **Convection Oven Electric**
- General Features
- 7" with colour LCD touch screen and control pannel
- High Capacity , Memory programme
- Production information with Picture
- Multi-language section/choose
- Multi-Step cooking feature
- Ability work with Ng-Electric
- Two-way rotating fan and Equal heat distribution
- Adjustable cooking temperature between 0-30
- Adjustable cooking time and digital indicator
- Manual or Automatic Humidity Feature
  Door System with sensor
- Silicon gasket with tempered glass
- Open internal glass for easy cleani
- Stainless steel body
- 900x925x760 / mn
- 6 GN 1/1 Capacity
- 10,5 KW 380 V / 100 Kg

#### HEAVY EQUIPMENT NO CNC FORMINH MACHINE FOR DUCT CNC DECOLIER MACHINE 2 DECOLIER CUTTING MACHINE 3

PLATE SHEARS

CORNER SHEARS

AIR COMPRESSOR

ROLLER MACHINE

DRILLING MACHINE

GRINDERS

MECHANICAL BOX BENDING

MECANICAL FORMINH MACHINE

1.

5

8

Q

10

11

12

13

14

CNC SHEET BENDING MACHINE

CNC PLASMA CUTTING MACHINE

DIGITAL SHEET BENDING MACHINE

#### QTY

QTY

### **Company Profile**







#### HEAVY EQUIPMENT NO

DRILLS
IMPACT MACHINES
ANGLE GRINDERS
CUT OFF SAW
ARGONE WLDING MACHINE
MANUEL CUTTER



# Stainless Steel Certificate

Dated: 22/5/2019



#### A.B.S Metals

#### Antranik Baljian & Sons

Tel:	+ 961.1.262663 / +961.1.262669
Fax:	+ 961.1.243042 / +961.1.890815
Email:	contact@absmetals.com
Website:	www.ABSmetals.com
Dora - Shell Area	
PO Box: 80745	
BEIRUT / LEBANC	N

#### Material Description

Stainless steel Coils - AISI (304) - BR / PVC Size: 1.0 mm x 1250 MM x C

Heat No.	Mechanical Properties					CHEMICAL COMPOSITION (%)						
T3334	T.S.	Y.S. (0.2%)	Elongation	Hardness								
	N/mm <sup>2</sup>	N/mm <sup>2</sup>	%	HRB	C	SI	Mn	Р	S	Cr	Ni	
	676 .	312 .	54.6 -	84 .	0.049	0.51	0.9	0.035	0.003	18.25	8.13	



#### A.B.S Metals

 Antranik Balju- & Sons

 Tel:
 + 961.1.262663 / +961.1.262669

 Fax:
 + 961.1.243042 / +961.1.890815

 Email:
 contact@absmetals.com

 Website:
 www.ABSmetals.com

 Dora - Shell Area
 PO Box: 80745

 BEIRUT / LEBANON
 Vebal

Material Description

Stainless steel Coils - AISI (304) - BR / PVC Size: 1.5 mm x 1250 MM x C

#### MILL TEST CERTIFICATE

Dated: 22/5/2019

To: INOX KICHEN & EQUIPMENT Tel: +974 4477 5656 Fax: +974 4477 5665 Address: Doha, Qatar

Heat No.	Mechanical Properties				CHEMICAL COMPOSITION (%)						
	T.S.	Y.S. (0.2%)	Elongation	Hardness	с	Si	Mn	Р	s	Cr	Ni
T1870	N/mm <sup>2</sup>	N/mm <sup>2</sup>	%	HRB							
	668 ,	314	53.1	83.9	0.046	0.49	0.88	0.032	0.002	18.35	8.04



#### A.B.S Metals

MILL TEST CERTIFICATE

Tel: +974 4477 5656

Fax: +974 4477 5665

Address: Doha, Oatar

To: INOX KICHEN & EQUIPMENT

 Antranik Baljian & Sons

 Tel:
 + 961.1.262663 / +961.1.262669

 Fax:
 + 961.1.243042 / 4961.1.890815

 Email:
 contact@absmetals.com

 Website:
 www.ABSmetals.com

 Dora - Shell Area
 P0 Box: 80745

 BRIRUT / LEBANON

#### Material Description

Heat No.

T3357

Stainless steel Coils - AISI (304) - BR / PVC Size: 1.2 mm x 1250 MM x C

#### MILL TEST CERTIFICATE

Dated: 22/5/2019

Ni

To: INOX KICHEN & EQUIPMENT Tel: +974 4477 5656 Fax: +974 4477 5665 Address: Doha, Qatar

 Mechanical Properties
 CHEMICAL COMPOSITION (%)

 T.S.
 Y.S. (0.2%)
 Elongation
 Hardness
 C
 Si
 Mn
 P
 S
 Cr

 N/mm<sup>2</sup>
 %
 HRB
 C
 Si
 Mn
 P
 S
 Cr

#### 676 329 52.5 87.9 0.047 0.5 0.89 0.029 0.002 18.17 8.11 ·

· Can be teamed with such accessories as pan rests Dishing out surfaces, salamander stands

College and the state of the st

O m

REVERSIBLE: Door with left-hand hinges available on request. INTUITIVE: New 9" touch screen.

LIT-UP: LED lighting fitted to the door.

HIGH-TECH: New software manages each cooking process.

-

VERSATILE: Personalised cooking programmes made fast and easy with RECIPE TUNER. ORGANISED: New Easy Service rack-control system manages cooking at each level. CONNECTED: Optional WiFi module.

FEED-BACK: Self-diagnosis tools for automatic functional checks.





# • Work surface available in sizes 20/10" or 30/10"

# SPACIOUS: Just change the shelves to vary the capacity from GN 1/1 to EN (600x400mm).



6

protected by a glass diffuser that increases heat transmission enabling cooking temperature to be reached in just 8 seconds. Cooking surface with stainless steel grill in Gastro Norm sizes 2/3, 1/1 or 4/3.



#### **Electrical Type Cookstoves** Steel unit

 Die-stamped hob surface lowered to collect liquids and prevent spillage

 Warning light to check the appliance is working properly

 Control knobs do not project beyond the hob surface to avoid accidental collisions

 Upper radiant elements hermetically sealed and controlled by a multi-position switch

• Temperature limiter to avoid overheating and heat loss when the plates are not covered • In the models with a static oven: electric oven base in steel, heated by upper and lower elements that can be adjusted independently, thermostat for temperature control from 100°C to 330°C, fourposition switch, safety cut-out thermostat Stainless steel height-adjustable feet



#### Frver Gas & Electric

 Steel unit with anti-spill top surface shaped to hold baskets

 Die-stamped cooking tank capable of holding baskets up to 1/1 GN, in AISI 316L chrome-nickel-molybdenum stainless steel (specifically to resist salt), with ample space for starch to expand and rounded corners for optimum cleaning

- Height-adjustable steel feet
- Water fill direct to tank through fixed spout

• Water emptied through a ball valve on the unit · Gas models heated by high-performance stainless steel burners placed below the bottom of the tank. Piezoelectric ignition.

Interchangeable nozzles for the most common types of das.

 Electric model with high-performance plated stainless steel heating elements.

#### Ribbed And Smooth Griddle• External covering and cooking surface in steel Height-adjustable steel feet

- Cooking plates in polished steel or with a special hard shiny chrome covering
- · Raised splash guards in steel
- Removable steel fat collector

 Control knobs do not project beyond the working surface to avoid accidental collisions · Gas models: heated by stabilised flame burners controlled by taps with safety cut-out thermostat. Temperature can be adjusted from 100 to 300°C. Manual re-arm safety feature Electric version: heated by plated Incolov elements in direct contact with the cooking plate, thermostatically controlled adjustable from 100 to 300 °C. Additional manual re-arm safety feature

• Double controls in the full module models to operate the two cooking zones independently.

#### Lava Stone Griddle

- All-steel construction
- Height-adjustable steel feet · Adjustable height of the cooking surface form the heat source
- Easily removable grille rack for cleaning · Perimeter splash guards

· Residue collector and fat collector (diestamped and with rounded corners) easy to remove for optimum cleaning · Heated by high-performance tubular burners in AISI 316 stainless steel, controlled by tap with safety valve. Piezoelectric ignition. Interchangeable jets for the most common types of gas Grill rack for meat and lava-stone supplied as standard, fish rack available on request



#### 6 Burner Electric Cooker Maxi Electric Oven

#### Steel unit

Die-stamped hob surface lowered to collect liquids and prevent spillage
Warning light to check the appliance is working properly

 Control knobs do not project beyond the hob surface to avoid accidental collisions Upper radiant elements hermetically sealed and controlled by a multi-position switch

 Temperature limiter to avoid overheating and heat loss when the plates are not covered

 In the models with a static oven: electric oven base in steel, heated by upper and lower elements that can be adjusted independently, thermostat for temperature control from 100°C to 330°C, four-position switch, safety cut-out thermostat
 Stainless steel height-adjustable feet



#### 6 Burner Gas Cooker With Maxi Gas Oven

- Steel unit
- Die-stamped cooking surface
- · Cooking surface height adjustable

Shaped instrument panel with controls tilted toward the operator

 Main burners with stabilised flame complete with pilot light, safety cut-out and piezoelectric ignition, variable power, hermetically sealed to the cooking surface
 Safety taps with cut-out and pilot light

 Acid-resistant pair to trout and prioringint
 Acid-resistant pair to acid the prioringint
 Long pan-rest arms to ensure small pans are steady
 In the versions with gas ovens: gas oven base in steel, gas oven with thermostat valve to adjust the temperature from 100°C to 330°C

 In the models with a static oven: electric oven base in steel, heated by upper and lower elements that can be adjusted independently, thermostat for temperature control from 100°C to 330°C, four-position switch, safety cut-out thermostat

Unit fitted with stainless steel height-adjustable feet





#### **Bratt Pan**

All steel outer covering and support structure

Tank in AISI 316 with rounded corners

- Non-stick tanks can be supplied with SLIDE ARMOR XH
- excellent non-stick effect
- Height-adjustable steel feet
- Manual wheel-operated or electrically controlled til nechanism
- Tank filled through a tap and distribution pipe located on top of the unit
- Steel lid with large handle
- Heated by tubular stainless steel burners, piezoelectric gnition and pilot light
- Temperature adjustment from 100°C to 330°
- Temperature adjusted by a thermostatic valve with safe
- -out

#### Bowling Pan

- All steel outer covering and support structure
- 2 mm thick surface

COURS.

- Height-adjustable steel feet
- Boiling tank with rounded corners and edges
- Tank filled by swivel tap
- Spring balance type lid
- Tank emptied through a 2" chrome-plated tap with large handle
- In the electric models: heated by plated elements in Incoloy 800 alloy, fitted inside the jacket cavity
- In the gas models: heated by high-performance steel burners
- In indirect models: the jacket cavity pressure is regulated by
- a safety valve, 0.5 bar, and an analogue gauge
- Funnel tap for topping up liquid in the jacket cavity











#### **GAS TYPE COOKSTOVES**

- LPG or Natural Gas Usage
- Faucet with Safety Valve •
- Adjustable burner capacity
- Stainless steel Body and burner
- Hygienic & Safe
- Long life cycle
- Ergonomic Design
- 800x700x850 mm / Dim .
- 21/25 30/50 Natural Gas / LPG
- 39,2 / 33712 Kw / Kcal / 115 Kg •



#### LAVA STONE GRIDDLE

- Works with LPG or Natural Gas Adjustable . burner capacity
- With thermostatic control safety • valve Hygienic & Safe
- Stainless steel iron body and oil . tank Ergonomic Design
- Corrugated iron or special design cast plate option 21/25 - 30/50 Natural Gas / LPG
- Special shape, stainless steel burner 115 Kg Hygienic, safe and long lasting .
- Rugged, ergonomic construction and safe to • use
- 8 / 6880 Kw / Kcal •
- 800x700x850 mm / Dim



#### 800x700x850 mm / Dim 400 / 50-60 Hz

4x4+5 Heater Power

#### ELECTRICAL / GAS TYPE DOUBLE FRYER

- Works with single phase or three phase
- current With thermostat control Body and oil store and baskets are stainless steel
- Stainless steel resistance with oil discharge
- faucet with cupboard Hygienic ,safe and ligneous
- ergonomic construction and safe to use.
- 800x700x850 mm / Dim
- 230 400 V / 50-60 Hz



#### GAS TYPE COOKSTOVES

- LPG or Natural Gas Usage
- Faucet with Safety Valve
- Adjustable burner capacity
- Stainless steel Body and burner
- Hygienic & Safe
- Long life cycle
- Ergonomic Design
- 2000x1000x850 mm / Dim
- 21/25 30/50 Natural Gas / LPG
- 58 Kw / 49880 Kcal / 187Kg
- 6,133 3,729 m3/h-Kg/h

Sturdy Durable of High Quality 0000000 0 GAS TYPE COOKSTOVES

- LPG or Natural Gas Usage
- Faucet with Safety Valve
- Adjustable burner capacity
- Stainless steel Body and burner
- Hygienic & Safe
- Long life cycle
- Ergonomic Design
- 1200x700x850 mm / Dim
- 21/25 30/50 Natural Gas / LPG
- 63,4 Kw/54524 Kcal / 165 Kg
- 6,707 5,005 m3/h-Kg/h



#### GAS TYPE RANGE COOKER

- LPG or Natural Gas Usage
- Faucet with Safety Valve
- Adjustable burner capacity
- Stainless steel Body and burner
- Hygienic & Safe
- Long life cycle
- Ergonomic Design
- 1200x700x850 mm / Dim
- 21/25 30/50 Natural Gas / LPG
- 42 Kw/36120 Kcal /84 Kg
- 2,962 2,203 m3/h-Kg/h



#### **4 BURNER SET TYPE** COOKER

- Works with LPG or D. Gas
- Safety valve with gas valve Stainless steel body
- Stainless steel pipe type burner
- Full and low-cost options
- Hygienic, safe and durable
- Oven gas tap is thermostatic.
- Robust, ergonomic construction and safe use.
- 21/25 30/50 Natural Gas / LPG
- 28 / 24080 Kw / Kcal
- Ø 30x30 Burner Size
- 45 Kg



\*\*\*\*\*\*

#### **4 HEATER BURNER** SET TYPE COOKER

- Single phase three-phase electric Body stainless steel with thermostat control,
- Custom cast top grill Ø180 mm round cooker
- Hygienic, safe and durable Robust, ergonomic construction and safe use. 400 V / 50-60 Hz
- 4x2 Heater Power
- Ø 18x4 Heater Size
- 41 Ka



#### SET TYPE LAVASTONE GRIDDLE

- Works with LPG or Natural Gas •
- . With thermostatic control safety valve
- Stainless steel iron body and oil tank •
- Corrugated iron or special design cast plate option
- Special shape, stainless steel burner
- Hygienic, safe and long lasting
- Rugged, ergonomic construction and safe to us
- 21/25 30/50 Natural Gas / LPG •
- 4 / 3440 Kw / Kcal 46 kg



#### 8+8 SET TYPE ELECTRIC FRYER

- Works with single-phase electricity Body oil tank and baskets with
- thermostat control
- Stainless steel
- Special stainless wire resistance
- With oil drain valve
- Bottom base with cupboard
- Hygienic, safe and durable
- ergonomic construction and safe use. 230 400 V 50 Hz / 15 Kw / 48 Kg



Set Type Electric French Fries Warmer • Stainless Steel Body • Thermostat Control • Single Or Three Phase • 400x60x300 mm • 230 V / 50-60 Hz • 1 Kw / 21 Kg

INFRARED Heating Type



Set Type Electrical Bain Marie Stainless Steel Body Compatible to Gastro norm containers Thermostat Control 400x600x300 mm 230 V / 50-60 Hz 1.5 Kw / 30 Kg



#### Set Type Electrical Pasta

Cooker

Stainless Steel Body Special Stainless Steel Resistance Thermostat Control 400x600x300 mm 230 V / 50-60 Hz 7,5 Kw / 22 Kg



Set Type Double Electrical Plate Cooker Stainless Steel Body Custom cast top grill Ø180 mm round cooker Thermostat Control 400x600x300 mm 230 V / 50-60 Hz 2x2 Pw / 22 Kg



Set Type Electrical Fryer Stainless Steel Body Oil Drain Valve Special Stainless Steel Wire Resistance Thermostat Control 400x600x300 mm 230 V / 50-60 Hz 7,5 Kw / 30 Kg






Set Type Electrical Smooth Griddle Stainless Steel Body Tube Type Resistance Heater Thermostat Control Corrugated or Smooth plate 600x600x300 mm 230 V / 50-60 Hz 6 Kw / 44 Kg



Set Type 2 Burner Gas Type Cooker Stainless Steel Body Oil Drain Valve Adjustable Burner Thermostat Control 400x600x300 mm 230 V / 50-60 Hz 7.5 Kw / 30 Kg





#### LAMB GRILL MACHINE GAS TYPE

- Faucet with Safety valve
- •
- •
- •
- •
- Falcet with Safety Valve Pipe type Burner Hygienic, safe with Pyrex glass Easy to remove skewers Stainless steel body and Skewer 24 Kw / 20640 Kcal / 3 Skewer / 230 V 40 W Motor Power

PiMAK



#### CHICKEN GRILL MACHINE WITH LAVA STONE

- Stainless steel body and Skewer
- LPG or Natural Gas Usage
- Faucet with Safety valve
- Pipe type Burner

- Hygienic, safe with Pyrex glass Easy to remove skewers 9 Kw / 7740 Kcal / 3 Skewer / 230 V 40 W

CHICKEN GRILL MACHINE WITH HANDLE

- Stainless steel body and Skewer LPG or Natural Gas Usage Faucet with Safety valve

- Pipe type Burner Hygienic, safe with Pyrex glass Easy to remove skewers 21/25 30/50 Natural Gas LPG 10 Kw / 8600 Kcal / 5 Skewer / 230 V 40 W

#### HORIZONTAL TYPE CHICKEN GRILL MACHINE WITH COAL FIRE

- Cooking with coal fire .
- Firebricks Mounted
- Stainless steel body and skewer

- Stainless steel body and skewer Electric motor driven skewer mechanism Lamb roaster mechanism (optional) Manufacturing in various sizes and capacities Please ask price for glass model products 10+10 Skewer / 50+50 Chicken Quantity / 230 V 40 W



#### **4 ELECTRIC TYPE PIZZA OVEN**

- Three Phase supply Voltage Thermostatic controlled heating
- Stainless steel body
- Tube Type Resistance heater
- Hygienic & Safe
- Long life cycle 400 V 50-60 Hz / 5 Kw / 57 Kg



#### 4+4 ELECTRIC TYPE PIZZA OVEN

- Three Phase supply Voltage Thermostatic controlled heating
- Stainless steel body

- Tube Type Resistance heater Hygienic & Safe Long life cycle 400 V 50-60 Hz / 10 Kw / 101 Kg

#### ELECTRIC TYPE SALAMANDER

- Single or Three Phase Supply Voltage •
- Thermostatic Controlled Heating
- Stainless steel Body Stainless steel wire plate
- Adjustable plate height
- Hygienic & Safe
- Long life cycle •
- •
- Ergonomic Design 220 V 380 V / 2 W / 1 Lift / 32 Kg



#### SALAMENDER GRILL WITH LIFT

- Single or Three Phase Supply Voltage •
- LPG or Natural Gas Usage Option Thermostatic Controlled Heating
- .
- Stainless steel Body .
- Stainless steel wire plate
- Adjustable plate height • .
- Hygienic & Safe Long life cycle •

٠

**Ergonomic Design** 

(9 10 周



# 7 PINAK

#### PATISSERIE OVEN

- Single or Three Phase supply voltage Thermostatic controlled heating Forced air circulation Stainless Steel Body
- Timer
- Heat Resistant double glass Long life cycle 220 380 V / 6,4 Kw / 4 Tray / 60 Kg 810x750x540 mm

#### CONVECTIONAL OVEN

Three Phase supply voltage Thermostatic controlled heating Forced air circulation Stainless Steel Body Timer Heat Resistant double glass Long life cycle 380 V / 19,6 Kw / 10 Tray / 90 Kg 960x790x780 mm



- ELECTRIC TYPE POTATO OVEN
- Single or Three Phase
- Supply Voltage Two Stage heating
- Tube Type Resistance Heater
  - Stainless steel
  - Drawers
- **Adjustable Burner**
- capacity
- Hygienic & Safe

.

Long life cycle 230 – 400 V – 4,5 Kw 53 Kg / 470x570x1080 mm

- LPG or Natural Gas usage Stainless tube Type Burner

1000 / / B

1000 C

- Stainless tube Type Burner Stainless steel body Adjustable Burner capacity Hygienic & Safe
- Long life cycle
- 21/25 30/50 Natural Gas LPG / 13 Kw 11180 Kcal /
  - 5 Tray / 135 Kg
- 900x1000x1600 mm



#### HEATER BURNER SHAWARMA MACHINE

Single or Three phase supply voltage Stainless steel body and skewer 3,4 or 5 wired resistance heater

- Long life Cycle
- Hygienic and safe 230 380 V / 6 Kw / 1,35 H / 6 Heater / 45 Kg 550x470x1150 mm

#### **GLASS TYPE SHAWARMA** MACHINE WITH TOP MOTOR

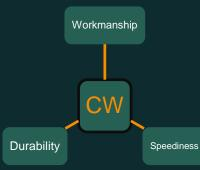
- Single or Three phase supply voltage Stainless steel body and skewer 3,4 or 5 wired resistance heater

- 2 stage heating Bottom Electric motor driven skewer mechanism
- Long life Cycle
- Hygienic and safe 230 400 V / 4 Kw / 1,6 H / 4 Heater /
- 42 Kg 25 W 470x550x1150 mm

#### V- TYPE SHAWARMA MACHINE

6


LPG or Natural Gas Usage Faucet with safety valve Stainless steel body and skewer V Type 3,4, or 5 radiant Burner Adjustable burner capacity Hygienic and safe 2/125 – 30/50 Natural Gas – LPG / 8 Kw / 3,25 H / 22360 Kcal / 4+4 Heater / 68 Kg / 720x900x1100 mm





#### 1 Burner Gas Shawarma Machine

- Stainless Steel Body
  ASI304 Scotch Brite Finishing
- Safety Valves
- Stainless Steel Stick
- Custom Made



- Stainless Steel Body
  ASI304 Scotch Brite Finishing
- Safety Valves
- Stainless Steel Stick
- Custom Made

#### 4 Burner Gas Shawarma Machine

- ASI304 Scotch Brite Finishing
- Safety Valves
- Stainless Steel Stick
- Custom Made

- Safety ValvesStainless Steel Stick
- Custom Made



#### **40 PLANETARY MIXER**

Modern Design Easy to Clean Stainless Steel 220 V Speed Control or 380V Dual Speed Capacity: 40 Lt / 5 Kg Flour / 8 Kg Dough Motor Power 220V: 2.2 kW Engine Power 380V: 1.1-1.7 kW Boiler Size: 40x40 cm Weight: 200 Kg Speed: 75/150 d / min (RPM



#### DOUGH ROLLER 30

Stainless Steel Body Easy Clean Modern Design Dough Weight 100-200 Gr Motor Power 0,27 Kw Diameter Of Dough 20-30 CM Weight 27 Kg Speed 90 Sc / RPM 450x390x600 mm



#### 10 KG DOUGH MIXER

- Modern Design
- Easy to Clean
- Stainless Steel
- Capacity: 7 Kg Flour / 10 Kg Dough Motor power: 0,37 kW
- Boiler Size: 36x22 cm
- Weight: 50 Kg
- Size: 450x700x530 mm
- Speed: 45 d / min (RPM)



#### 25 KG DOUGH MIXER

- Modern Desian
- Easy to Clean Stainless Steel
- Capacity: 15 Kg Flour / 25 kg Dough Motor power: 0,37 kW
- Boiler Size: 43x25 cm
- Weight: 60 Kg Size: 550x800x600 mm
- Speed: 45 d / min (RPM)



- Stainless Steel
- 220 V Speed Control or 380V Dual Speed
- Capacity: 60 Lt / 6 Kg Flour / 12 Kg Dough
- Motor Power 220V: 2.2 kW
- Engine Power 380V: 1.1-1.7 kW
- Boiler Size: 43x43 cm
- Weight: 230 Kg
- Speed: 75/150 d / min (RPM)



#### **DOUGH ROLLER 30**

Modern Design Diameter Of Dough 25 – 40 CM Speed 90 Sc / RPM 550x490x700 mm



#### 35 KG DOUGH MIXER

- Modern Design
- Easy to Clean Stainless Steel
- Capacity: 25 Kg Flour / 35 Kg Dough
- Motor power: 0,55 kW Boiler Size: 50x28 cm
- Weight: 105 Kg
- Size: 600x860x740 mm
- Speed: 45 d / min (RPM)



#### VEGETABLE SLICING MACHINES

- Stainless Steel Body
- •
- Easy To Clean Quantity Of Blades 7 Pcs Capacity 300 Kg Motor Power 0,25 Kw •

- Weight 37 Kg Speed 260 Sc / RPM 360x650x480 mm



#### DOUGH WEIGHTER AND CUTTER MACHINE

- Modern Design Easy to Clean Stainless Steel Capacity: 3000 3600 Pieces / Hour Motor power: 1,1 kW Dough Reservoir: 10 kg Weight: 76 Kg Size: 750x600x1230 mm Mold Output Dimensions: 0.25 mm 0.35 mm 0.50 mm

#### BONE SAW MACHINE

- •
- Modern Design Stainless worktop and push handle Adjustable saw tension from pulley Instant Stop button Brake Engine Motor power: 1,1 kW Weight: 30 Kg Dimensions: 480x680x990 mm .
- .
- .
- •
- .





MADEIN

TURKEY

MADEIN TURKEY

#### NO 12 MEAT MINCER

- Stainless Steel
- Modern Design
- Easy to Clean
- Capacity: 100kg / h Motor Power: 0,55 kW
- Weight: 21 Kg Size: 260x540x310 mm
- Speed: 160 rpm (RPM)

# **8 KG SET TYPE HUMMUS MACHINE**

- Modern Design
- Easy to Clean
- Stainless Steel
- Capacity: 8 kg Motor power: 2.2 kW / 3 kW Weight: 53 Kg Size: 400x710x510 mm
- Speed: 1100 rpm (RPM)

- POTATO PEELING MACHINE
- Modern Design Stainless Steel
  - Capacity: 10 Kg / Expiry 200 Kg / h Motor Power: 0,55 kW

- Weight: 40 Kg Size: 440x750x850 mm
- Speed: 300 r / min (Rpm)

#### **NO 22 MEAT MINCER**

- Stainless Steel
- Modern Design Easy to Clean
- Capacity: 400kg / h Motor Power: 1,5 kW
- Weight: 65 Kg
- Size: 290x710x400 mm
- Speed: 220 rpm (RPM





# 2 KG SET TYPE VEGETABLE

- Weight: 20 Kg Size: 370x500x310 mm

#### 8 KG MEAT CUTTER ( HUMMUS MACHINE )

- Modern Design
- Easy to Clean
- Stainless Steel
- Capacity: 8 kg Motor power: 2.2 kW / 3 kW Weight: 40 Kg Size: 440x750x850 mm
- Speed: 900 rpm (RPM)



#### ELECTRICAL AUTOMATIC ORANGE JUICER

- Stainless Steel Waterproof engine block

- Silent Operation Hygienic and Long Life 220 380 V / 0,25 Kw / 26 Kg



#### JUICE DISPENSER

Break-resistant polycarbonate Clear, robust and hygienic Stainless front and side steel Silent, strong compressor Ergonomic and easy wash Double 220 V / 50-60 Hz / 0,55 Kw / 22 Kg



#### **ICE SLUSH MACHINE**

- Crush resistant polycarbonate hopper
- Transparent, robust and hygienic Stainless steel side and front sheets
- Silent powerful compressor
- Ergonomic and easy to clean. 220 V / 0,4 Kw / 62 Kg

#### ELECTRICAL SOLID FRUIT JUICER

- Stainless Steel AISI (18/10) Waterproof engine block Silent Operation Hygienic and Long Life 220 380 V / 0,25 Kw / 5 Kg

#### ELECTRICAL FRUIT JUICER

- Stainless Steel AISI (18/10) Waterproof engine block Silent Operation Hygienic and Long Life 220 380 V / 2,50 Kw / 5 Kg

.

#### MANUEL ORANGE JUICER

- Stainless Steel AISI (18/10)
  Waterproof engine block
  Silent Operation

- . Hygienic and Long Life

#### ELECTRICAL CREP MACHINE

- Single or Three Phase Supply Voltage
- Teflon coated cast plates
- Adjustable burner capacity • •
- Stainless steel Body and burner
- Hygienic & Safe .
- . Long life cycle .
- **Ergonomic Design**
- 220 380 V / 2,2 W / 6 KG / Ø 350 mm Plate .
- 380x460x150 mm



#### **BIG TYPE SOUP HEATER**


- Single Phase Supply Voltage
- Thermostatic Controlled Heating
- Limit Thermostat
- Stainless steel Body
- Hygienic & Safe
- Keeps the soup desired temperature
- Long life cycle
- Ergonomic Design
- 230 V 50-60 Hz / 1.94 Kw / 9 Liter / 3 KG
- 360x420x380 mm



#### GAS TYPE CREP MACHINE

- LPG or Natural gas Usage
- Teflon coated cast plates
- Adjustable burner capacity
- Stainless steel Body and burner
- Hygienic & Safe Long life cycle

- Ergonomic Design 21/25 30/50 Natural Gas LPG / 4+4 Kw / 10 kg / Ø 350 mm Plate
- 760x460x200 mm



#### SMALL TYPE SOUP HEATER

- . Single Phase Supply Voltage
- Thermostatic Controlled Heating
- Limit Thermostat .
- . Stainless steel Body
- Hygienic & Safe
- Keeps the soup desired temperature
- Long life cycle
- Ergonomic Design 230 V 50-60 Hz / 1,94 Kw / 9 Liter / 3 KG
- 360x420x380 mm

#### DOUBLE LID GAS TYPE TOASTER MACHINE

- LPG or Natural Gas Usage
- Faucet with Safety Valve
- Special Cast Iron Plate
- Stainless steel Body
- Hygienic & Safe Long life cycle
- Ergonomic Design
- 21/25 30/50 Natural Gas LPG / 1,2 Kw / 1050 Kcal / 20 Slices 46 Kg
- 540x380x300 mm



#### **BLOCK LID ELECTRIC TYPE TOASTER MACHINE** •

- Single or Three Phase Supply Voltage Thermostatic Controlled Heating
- Special Cast Iron Plate
- Stainless steel Body
- Hygienic & Safe
- Long life cycle
- Ergonomic Design
- 230 V 50/60 Hz / 2,3 Kw / 20 Slice / 28,5 Kg /
- 540x380x300 mm





#### GIOTIN TYPE DISHWASHER

- Water inlet 3/4 inch
- Power supply: Electric
- Control Type: Analog Wash tank volume 45 Lt
- Boiler tank volume 8.6 Lt
- Washing Temperature 50-55 Celsius Rinsing Temperature 80-85 Celsius 0.9 Lt water in each rinse

- Washing Motor 0,26 kW Tank Resistance power 1 kW Chiller Resistance power 2 kW Net Weight 95 KG



#### COUNTER TYPE DISHWASHER

- Water inlet 3/4 inch
- Power supply: Electric
- Control Type: Analog Wash tank volume 27 Lt
- Boiler tank volume 6.5 Lt
- Washing Temperature 50-55 Celsius
- Rinsing Temperature 80-85 Celsius
- 0.8 Lt water in each rinse
- .
- Washing Motor 0,60 kW Tank Resistance power 2 kW Boiler Resistance power 4 kW Net Weight 60 KG

#### CONVEYOR TYPE DISHWASHER

- Water inlet 3/4 inch

- Power supply: Electric Control Type: Analog Wash tank volume 50 + 55
- Boiler tank volume 18 Lt
- Washing Temperature 50-55 Celsius
- Rinsing Temperature 70-75 Celsius
- 0.6 Lt water in each rinse
- Washing Motor 1.1x2 Kw Tank Resistance power 6 kW •
- •
- Boiler Resistance power 18 kW .
- Net Weight 255 KG •

#### **UPRIGHT HOT CABINET**

- Stainless Steel Body .
- Self-closing doors after opening much more than 45 degree .
- Adjustable, plastic covered stainless steel inner shelves
- Polyurethane insulation 42-45 kg m<sup>3</sup> density
- Working ranges in room temperature and %65 humidity is 32.2°C
- **Digital thermometer thermostat**
- Telescopic and stainless feet's
- Electric 220V, 50 Hz
- Power 5,94 Kw
- Rubes frames against to impacts
- 360 degrees moving wheels
- 700x820x2070 mm

#### SINGLE DOOR UPRIGHT CHILLER

- . All surfaces are stainless steel. Internal and external housings included.
- Operating range -2 degrees (suitable for 32 degree climate conditions)
- Electronic temperature adjustable and defrost controlled display
- Fixed self-closing doors at 45 degrees .
- . -2 C Between +8 C
- 60 mm thick polyurethane insulation
- Adjustable plastic covered interior shelves
- Energy saving thanks to thermal insulation
- Ventilated detachable compressor .
- . Gas Condensing Tank
- Fan or Static cooling (Optional)
- 700x820x2070 mm

#### SINGLE GLASS DOOR UPRIGHT CHILLER

- All surfaces are stainless steel. Internal and external housings included.
- Air surfaces are statistics steer, internal and external housings included. Operating range -2 degrees (suitable for 32 degree climate conditions) Electronic temperature adjustable and defrost controlled display Fixed self-closing doors at 45 degrees

- -2 C Between +8 C
- 60 mm thick polyurethane insulation Adjustable plastic covered interior shelves Energy saving thanks to thermal insulation Ventilated detachable compressor

- Gas Condensing Tank
- 700x820x2070 mm
- Fan or Static cooling (Optional)

#### SINGLE DOOR UPRIGHT FREEZER

- All surfaces are stainless steel. Internal and external housings included.
- An solutives die statinges steel, interna and external notaring included. Working range +2 degrees to +8 degrees (suitable for 32 degree weather conditions) Working range -18 degrees (suitable for 32 degree weather conditions) Electronic temperature adjustable and defrost controlled display Fixed self-closing doors at 45 degrees

- 60 mm thick polyurethane insulation
- Adjustable plastic covered interior shelves Energy saving thanks to thermal insulation

- Ventilated detachable compressor
- Gas Condensing Tank
- Fan or Static cooling (Optional)
  - 00x820x2070 mm



#### DOUBLE SIDE GLASS DOOR BUTCHERY CHILLER

- Stainless Steel exterior and interior Body
- Operating temperature between-27 + 8C (32 C) Electronically controlled temperature and defrost indicator Self closing doors which can be free standing at 45 C Polyurethane Insulation (60 mm Thickness)

- Energy Saving high insulated body with 40 kg/m3 density
- Refrigerant R134a Ventilated removable compressor Gas condensation container
- Unoxidizel antibacterial painted evaporator with copper pipe and aluminum panel
- Static Cooling 1500x81x2100 mm

#### DOUBLE GLASS DOOR UPRIGHT CHILLER

- All surfaces are stainless steel. Internal and external housings included. Working range +2 degrees to +8 degrees (suitable for 32 degree weather conditions)
- Working range -18 degrees (suitable for 32 degree weather conditions)
- Electronic temperature adjustable and defrost controlled display
- Fixed self-closing doors at 45 degrees
- 60 mm thick polyurethane insulation
- R134a (Heatsink gas) R404a (Heatsink Freezer)
- . Adjustable plastic covered interior shelves
- Energy saving thanks to thermal insulation
- Ventilated detachable compressor
- Gas Condensing Tank
- Fan or Static cooling (Optional)
- 1500x810x2070 mm

#### DOUBLE DOOR UPRIGHT CHILLER

- All surfaces are stainless steel. Internal and external housings included.
- Working range +2 degrees to +8 degrees (suitable for 32 degree weather conditions)
- Working range -18 degrees (suitable for 32 degree weather conditions)
- Electronic temperature adjustable and defrost controlled display
- Fixed self-closing doors at 45 degrees
- 60 mm thick polyurethane insulation
- R134a (Heatsink gas) R404a (Heatsink Freezer)
- Adjustable plastic covered interior shelves
- Energy saving thanks to thermal insulation
- Ventilated detachable compressor
- Gas Condensing Tank
- Fan or Static cooling (Optional)
- 1500x810x2070 mm

#### DOUBLE DOOR UPRIGHT FREEZER

- All surfaces are stainless steel. Internal and external housings included.
- Working range +2 degrees to +8 degrees (suitable for 32 degree weather conditions)
- Working range -18 degrees (suitable for 32 degree weather conditions)
- Electronic temperature adjustable and defrost controlled display
- Fixed self-closing doors at 45 degrees
- 60 mm thick polyurethane insulation
- R134a (Heatsink gas) R404a (Heatsink Freezer)
- Adjustable plastic covered interior shelves
- Energy saving thanks to thermal insulation
- Ventilated detachable compressor
- Gas Condensing Tank
- Fan or Static cooling (Optional)
- 1500x810x2070 mm



#### SQUARE TYPE CAKE DISPLAY

- Body and panels made of stainless steel
- Cooling system, thermostat controlled
- Body and doors are insulated
- Electronic temperature and defrost
- Controlled display
- CFC free 134A Refrigerant gas404-A
- Electric 230V, + N 50-60 Hz 1000x700x1300 mm

#### CHILLED AYRAN MACHINE

- It is manufactured with suitable materials
- according to food regulations.
- The cooler Adjustment is made with thermostatic cooler.
- A circulation pump exits for providing the foam
- Buttermilk is filled from front faucet or with help of ladle.
- Cooler lighting system and circulation pomp are
- in depended from each other.
- Automatic defrost system.
- The product provides for cold buttermilk service.
- 230 V 50-60 Hz / +2 +12 C / 1/3 Hp / R134A Gas type 600x600x1510

#### ROUND TYPE CAKE DISPLAY

- Body and panels made of stainless steel
- Cooling system, thermostat controlled
- Body and doors are insulated
- Electronic temperature and defrost controlled display CFC free 134A Refrigerant gas404-A
- Electric 230V, + N 50-60 Hz
  - 1000x700x1300 mm



#### UPRIGHT CAKE DISPLAY

- Body and panels made of stainless steel
- Cooling system, thermostat controlled
- Body and doors are insulated
- Electronic temperature and defrost controlled display CFC free 134A Refrigerant gas404-A
- Electric 230V, + N 50-60 Hz
- 1000x700x1300 mm



#### THREE DOOR COUNTER CHILLER

- Operating temperature between
- +2° and +8° C (+43° C tropical)
- Electronically controlled temperature Unbreakable Zama door hinges
- .
- Self closing doors which can be free standing at 45° C Ozone friendly 60 mm polyurethane insulation Plastic coated adjustable interior shelves Energy saving high insulated body with 40 kg

- m<sup>3</sup> density
- Refrigerant R134A
- Gas condensation container
- Fan assisted cooling
- 2000x700x900+100 mm ٠



#### THREE DOOR COUNTER FREEZER

- CFC free 134A cooling and 404A gas



#### THREE DOOR HIGH MONTAGE PIZZA COUNTER CHILLER

- Double door, fan cooler
- CFC free 134A cooling and 404A gas
- Aluminum panels, copper pipe evaporator
- Adjustable plastic covered
- stainless inner shelves
- Electronic temperature and defrost
- control indicator
- Cooler working ranges -2°- +8° (tropical 43° C) for deep freezers -18° C -22° C
- Electric 230V, +N 50-60 Hz
- 2000x700x850+10 mm



- Adjustable plastic covered stainless inner shelves
- Electronic temperature and defrost control indicator
- Cooler working ranges -2°- +8° (tropical 43° C)





#### ELECTRICAL BAIN MARIE

- Works with single phase or three phase current With thermostat control Stainless steel iron sheet body and water tank Compatible to Gastro norm containers Stainless steel resistance

- - Hygienic, safe and long lasting Rugged, ergonomic construction and safe to use. 230 V 50-60 Hz / 2 Kw / 38 Kg



#### MEAT DISPLAY SHOWCASE CHILLER

- Body and panels are stainless steel
- .
- Body and panels are stainless steel Cooling system is with thermostat control Body and doors are insulated Electronic temperature and defrost control indicator CFC free 134A Cooling gas 404-A Electric 230V, +N 50-60 Hz 1500x700x1300 mm



#### TABLE TOP SALAD BAR

- Stainless steel
- Stanless steel Operating Temperature between +2 C / +10 C (32 C ) Cooling system with thermostat Glass protecting Electronic temperature indicator CFC free 134A refrigerant gas 404A

- 230 V 50-60 Hz
- 1200x330x540 mm



- **Stainless Steel Table**
- With Bottom Shelf
- +10 Backsplash Max Size 300 cm



- Stainless Steel Table
  With Middle And Bottom Shelf
  +10 Backsplash
  Max Size 300 Cm



- With Bottom Shelf •
- 3 Drawer Unit •



Max Size 300 Cm •

- Granite Top Table With Bottom Shelf +10 Backsplash
- Max Size 300 Cm

- Granite Top Table
- With Middle & Under Shelf
- Max Size 300 Cm

- Stainless Steel Body •
- **Base Cabinet** •
- Middle and Under Shelf •
- Hinged or Sliding Door •
- +10 Backsplash •
- Max Size 300 cm •



- Stainless Steel Base Cabinet
- Middle and Under Shelf
- Hinged or Sliding Door
- +10 Backsplash
- 3 Drawer Unit
- Max Size 300 cm

Stainless Steel Body

- Corner Base Cabinet with
- Middle and Under Shelf
- Hinged Door
- Granite Top
- +10 Backsplash





- •
- +10 Backsplash
- 3 Drawer Unit .
- •

Granite Top •

Stainless Steel Body

Middle and Under Shelf

Hinged or Sliding Door

Base Cabinet

+10 Backsplash

Max Size 300 cm

- Hinged or Sliding Door •
- •

•

- Max Size 300 cm



- Stainless Steel Base Cabinet
- Middle and Under Shelf
- Hinged or Sliding Door 2 pcs 3 Drawer Unit
- Max Size 300 cm

- Stainless Steel Body
- Corner Base Cabinet with
- Middle and Under Shelf
- Hinged Door
- +10 Backsplash



- Stainless Steel Body **Base Cabinet** Middle and Under Shelf Hinged or Sliding Door +10 Backsplash 2 pcs. 3 Drawer Unit
- Max Size 300 cm

- Base Cabinet Middle and Under Shelf



Stainless Steel Double Bowl Sink Cabinet With Bottom Shelf And Hinged Door 2 Pcs. 3 Drawer Unit +10 Backsplash Max Size 300 cm Bowl Size : 50x50 - 50x40 -40x40 - 120x60 - 180x60

## Custom Made in Qatar

Stainless Steel Double Bowl Sink Cabinet With Bottom Shelf And Hinged Door 1. Pcs 3 Drawer unit +10 Backsplash Max Size 300 cm Bowl Size : 50x50 - 50x40 -40x40 - 120x60 - 180x60

Stainless Steel Single Bowl Sink Cabinet With Bottom Shelf And Hinged Door 1. Pcs 3 Drawer unit +10 Backsplash Max Size 300 cm Bowl Size : 50x50 - 50x40 -40x40 - 120x60 - 180x60



Bowl Sink Table With Bottom Shelf +10 Backsplash Max Size 300 cm Bowl Size : 50x50 - 50x40 -40x40 - 120x60 - 180x60



Stainless Steel Single Bowl Sink Table With Bottom Shelf +10 Backsplash Max Size 300 cm Bowl Size : 50x50 – 50x40 – 40;4( – 120x60 – 180x60









#### Cold Room Panels

Cold room panels are isolation systems which help cooling appliances work more efficiently. It consists of polyurethane injected between two 0.50 mm iron plates with a density of 40-42. Locked or no lock selections available. No matter how much it shows the structure as a whole, cold air warehouse panels has an isolation feature which reflects on the outcome of the work and gives its fruits. Even though the cooling appliances are selected in their largest capacity, there will always be energy loss as long as the isolation of parts are not performed appropriately. In the infiltration of the product, the selected panels have a modular feature. If the company moves, needs more capacity or re allocates, the parts are designed to de mount and re assemble at the new location. In comparison with the cool regiment to the frozen regiment, the panels are isolated in a different way, and they are a very desirable solution to the isolation parts of the equipment. Anti rust, PVC, POLY POLY, cavemed product range The floor panels can also be manufactured in 3 different ways.

## COLD ROOM FREEZER

# COLD ROOM CHILLER







3 161 DVN 220 V - 50-60 Hz 120 W - 0.8 Kw 1390 RPM - 2260 CFM



183 DVN 220 V – 50-60 Hz 220 W – 0,3 Kw 1400 RPM – 3885 CFM



205 DVN 220 V - 50-60 Hz 510 W - 0,75 Kw 1470 RPM - 5120 CFM



600 DVN 220 V – 50-60 Hz 470 W – 0,75 Kw 940 RPM – 6000 CFM






4 Hp Turbine 1 & 3 Phase 220 V / 3 Kw 1450 RPM 2900 RPM





MANNALLILLI

- Stainless Steel Hood
- 4 Side Slope
- V Type Filter
  Grease Trap



- Stainless Steel
- Round Type Hood Stainless Steel Filter Grease Trap

- Stainless Steel Slope Type Hood Stainless Steel Filter
  - Grease Trap

- Stainless Steel •
- •
- Island Type Hood V Type Stainless Steel Filter •
- Grease Trap

















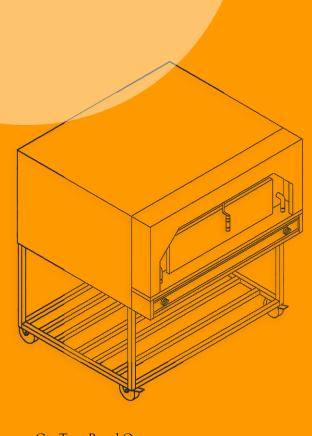




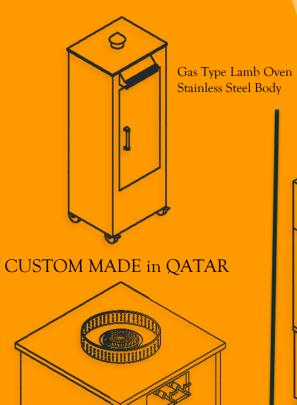








Gas Type Bread Oven Stainless Steel Body Hot Stone



Gas Type Falafel Fryer Stainless Steel Body

BBQ Ň Charcoal Grill Stainless Steel Body Hot Stone



# Some Of These Referance

- Durham School
- Lazurd Events
- Al Wajba Palace
- Jizz Bizz Restaurant
- Sqoon Lounge
- Turkey Central Rest.
- Al Aker Sweets
- Qatar Armed Forces
- UDC
- Majles Al Rayyan
- Ottoman Palace
- Al Bandary Hotel Mng.
- Irani Restaurant
- Layali İstanbul Rest.
- Tat Restaurant
- Drema
- Sumerland Rest.
- Khafaif Restaurant
- Sultan Sofra
- Food Service
- Medgulf CO.
- Sawasdi Thai Restaurant
- Protection and Social Rehb. Center
- The Torch Otel
- I Burger
- Al Ghanem Group
- Al Fardan Group
- Ertugrul Bek
- Shawki Afandi
- Chowking
- Diet Lamb
- Beyt Al Shami
- Turkish Coffee
- Turkish Germany
- Coop restaurant
- Milenium Plaza Otel
- Safir Otel
- Bursa İstanbul Rest.
- TEM AC

- Al Sadria Trd. Co
- Bravo Trd. Co
- Great Wall
- Disertros Rest.
- Gulf Pastry
- Kral Kunafa
- Veregano Cafe
- MGC CO.
- Roya Holding
- Zaman Al Khair Rest.
- Zukhrof Trd. Co.
- La Flore Catring
- Fish Restaurant
- Bat Jeddi
- Huwai Tech.
- Al Mannai Mentinance CO
- Nusr-Et restaurant
- Marhaba İstanbul Rest.
- King Of İstanbul Rest.
- Cafetira Rikak
- Venice Yacht
- Imar İstanbul Trd. Co.
- Turkish Central Bakery
- Al Hamra Rest
- QBC
- Edem 46 Rest.
- Lacigal Otel
- Kebab Sultan Rest.
- Beyti Kebap Rest.
- Al KABİ rest.
- Pasha Firin Rest.
- New Center Trd. Co.
- Local Catring
- American Design
- Al Aman Rehb. Soc. Cent.
- Sultan Mansour Trd. Co
- Raken CO.
- Living Spirit Qatar
  - Marsana Comnpany

- White Cat CO.
- Fresh Meat center
- Mezraati Co.
- Darb Al Zalak Res
- Haret Al Zayton Rest.
- Tal Al Zayton Rest.
- Specialized General Co

HOTEL

20.000

Cilents

HOOD

HOME

- Qatar Fondutation
- Eat And Joy Rest.
- Old Damascus Rest.
- Kiosk cafe
- Town center
- Zoom C
- Grand Joud Rest.
- Qatar Bowling Cente
- Sketch CO.
- Rugby Footbal Rest.

Tek- Fen Trd. C

Shawarma Station

Ideal Diet Rest. Golden Caravan

Gulf Pearl Otel

Lexsus Company

SBK company

Amad Trd. Co.

Germin Trd. Co.

Nobles Rest.

Doha Petrolium Co. Sait Afandi Rest

New York Cheese Cake

Golden Circle Rest.

Saj Boutige

Saraya Otel Managme

RESTAURAN

- Al Halabi Rest.
- Karya <mark>Rest.</mark>
- Balkan Express
- MMG HoldingChef Factory



Hot Line Service Tel : +974 7009 0088